RPP INFRA PROJECTS

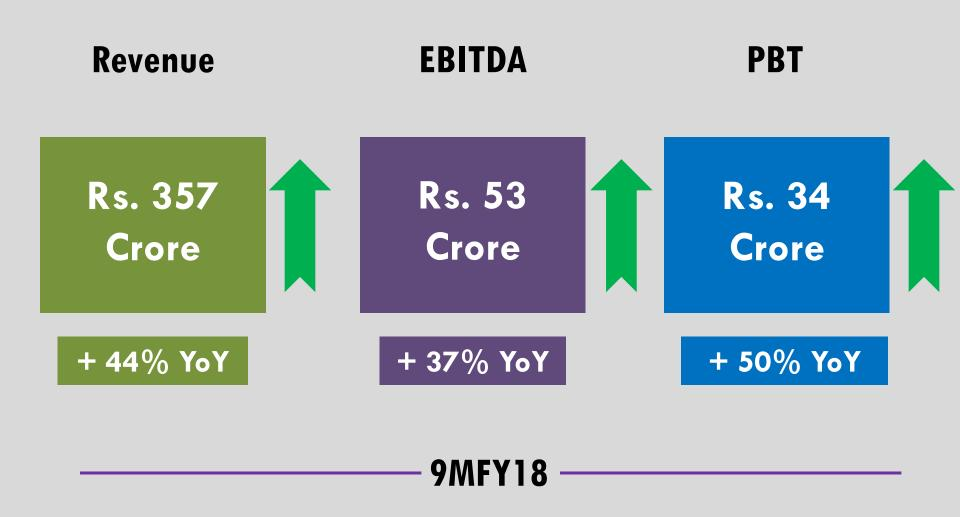
RPE

One of India's most profitable rural infrastructure companies



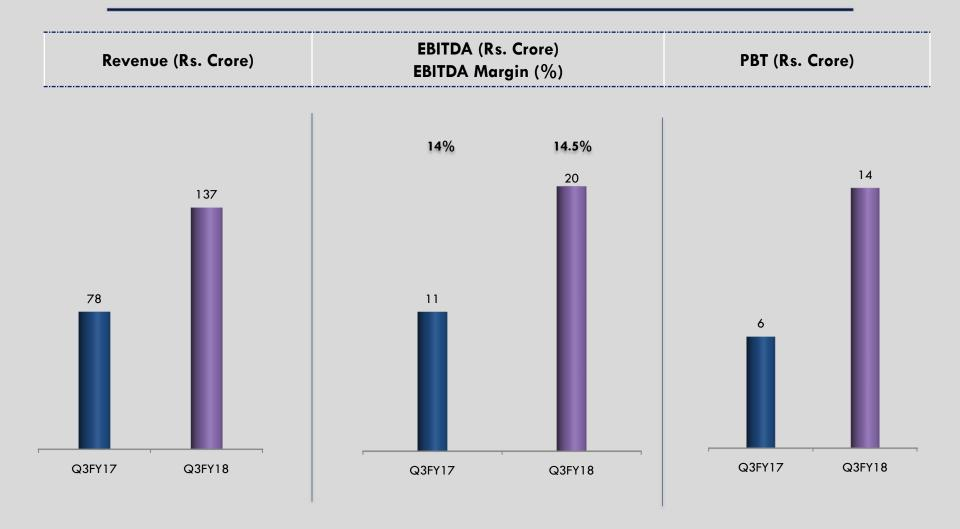


Robust Financial Performance





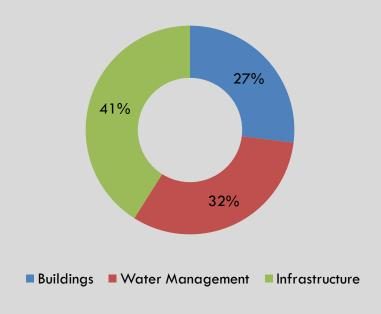
Q3FY18 Performance Highlights





Robust Order Book

Sector / Vertical	Order Book (in Rs. crore)	%
Buildings	241	27%
Water Management	290	32%
Infrastructure	364	41%
TOTAL	895	100%



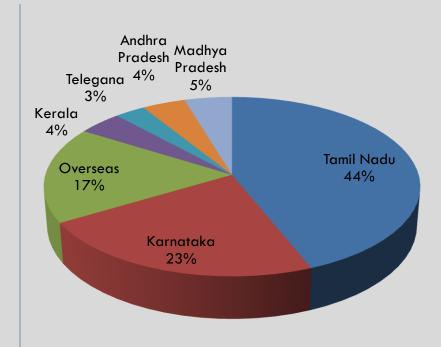


Diversified Order Book



Buildings ■ Water Management ■ Infrastructure 1,044 831 844 784 786 808 895 31% 33% 38% 41% 41% 51% 52% 32% 43% 29% 26% 32% 19% 35% 32% 33% 28% 28% 26% Q1FY17 Q2FY17 Q3FY17 Q4FY17 Q1FY18 Q2FY18 Q3FY18

Geographical Break Up





Strong Order Pipeline

TANTRANSCO worth of Rs. 46 Crore

Tamilnadu Water Supply and Drainage Board worth of Rs. 67 Crore

Ceylon Electricity Board Sri Lanka/Siemens worth of Rs. 19 Crore

IOCLworth of Rs. 112 Crore

Cauvery Neeravari Nigam Limitedworth of Rs. 175 Crore

Public Works Department, Water Resource Department worth of Rs.40 Crore

Tamilnadu Slum Clearance Board worth of Rs.104 Crore

Karnataka Slum Development Board worth Rs.177 Crore

Kamarajar Port Limited worth of Rs.31 crore

Kerala Water Authority worth of Rs.136 Crore

Bihar Rajya Jal Parishad worth of Rs.117 Crore

Mangalore City Corporation worth of Rs.55 Crore

Ministry of Road Transport & Highways

Government of India through Public Works Department worth of Rs.417 Crore

Robust orders in pipeline worth Rs. 1,496 Crore



Q3 & 9M FY18- Profitability Highlights

Rs. Crore	Q3FY18	Q3FY17	YoY	9MFY18	9MFY17	YoY
Revenue from Operations	137	78	76%	357	249	44%
Other Income	2	1		5	2	
Total Income	139	79	76 %	363	251	45%
Raw Material & Fuel Costs	110	63		282	198	
Employee Cost	2	1		6	4	
Other Cost	7	3		21	10	
EBITDA	20	11	82%	53	38	39%
EBIDTA margin (%)	14.5%	14.0%		14.8%	15.4%	
Depreciation	2	1		5	4	
Interest	4	4		14	12	
Profit Before Tax	14	6	133%	34	23	48%
Tax	24	2		29	7	
Profit After Tax	(9)	4		5	16	
PAT Margin (%)	-	5.0%		1.4%	6.4%	
Adjusted Profit After Tax*	9	4	118%	23	16	43%
Adjusted PAT Margin (%)*	6.3%	5.0%		6.4%	6.5%	

^{*} Adjusted PAT & PAT Margin excluding Tax expense of Rs. 17.96 crores to resolve pending IT disputes from FY10 to FY16



Balance Sheet Highlights

Rs. Crore	Sep-17	Mar-1 <i>7</i>
Shareholder's Funds	188	174
Share capital	23	23
Other Equity	165	151
Non-current liabilities	17	18
Financial Liabilities		
Borrowings	16	1 <i>7</i>
Other Financial Liabilities	-	-
Long-Term Provisions	1	1
Current liabilities	279	266
Financial Liabilities		
Borrowings	70	57
Trade Payables	94	139
Other Current Financial liabilities	80	61
Other Current Liabilities	29	9
Short-term provisions	6	-
Current Tax Liabilities (Net)	-	-
Total Equities & Liabilities	483	458

Rs. Crore	Sep-1 <i>7</i>	Mar-1 <i>7</i>
Non-current assets	35	35
Property Plant & Equipment	31	28
CWIP	-	4
Other Intangible Assets	-	-
Financial Assets		
Investment	1	1
Long-term Loans & Advances	-	1
Deferred Tax Assets	1	1
Other Non-Current Assets	2	-
Current assets	448	423
Inventories	11	4
Financial Assets		
Investments	-	-
Trade receivables	169	223
Cash & Cash equivalents	76	40
Short-term loans & Advances	50	49
Other	96	83
Other Current Assets	46	24
Current Tax Assets	-	-
Total Assets	483	458



RPP Infra Project's Space

Fastest growing spaces

Irrigation and water supply, Civil construction works, National Highways, Rural roads and other Infrastructure works

Fastest growing states

Telangana, Andhra Pradesh, Karnataka and Madhya Pradesh

Safest customer

The Government

Most profitable

PAT of Rs. 24 Cr, 2016-2017

RPP Infra

Fastest growing spaces

+

Fastest growing states

+

Safest customer

=

Most profitable



Catering to some of the largest states in India

Tamil Nadu

- 11th largest state of India
- GSDP grew average 13% in 2016-2017

Andhra Pradesh

- 8th largest state of India
- GSDP grew average 10.5% in 2016-2017

Telangana

- 12th largest state of India
- GSDP grew average 9.2% in 2016-2017

Karnataka

- 9th largest state of India
- GSDP grew average 15.2% in 2016-2017
- Per capita GSDP $\sim\!29\%$ higher than the national average

Madhya Pradesh

- 2nd largest state of India
- GSDP grew average 21.15% 2016-2017
- Per capita GSDP \sim 20.1% higher than national average



This strategic focus has worked in the past





New Plans for Emerging India

Atal mission for rejuvenation and urban transformation (AMRUT) Madhya Pradesh Local Area Development Scheme Integrated Rural Development Program Jawaharlal Nehru National Urban Renewal Mission (JnNURM) Pradhan Mantri Awaas Yojana: Target to complete 1cr houses by 2019 Micro Irrigation Fund in NABARD: Initial corpus of Rs 5,000 cr Prime Minister Krishi Sinchai Yojna: Allocation of Rs. 2,600 cr NTR Special Housing for HudHud Cyclone victims **Smart Cities Mission** District Rural Development Agency (DRDA) Pradhan Mantri Gram Sadak Yojana (PMGSY): Funding support of Rs. 19,000 Cr



Our financial growth over the years

From a turnover of Rs. 144.55 crore in 2009-10 to Rs. 366.34 crore in 2016-17

From an operating profit of Rs. 14.74 crore in 2009-10 to Rs. 52.89 crore in 2016-17

From a cash profit of Rs. 10.72 crore in 2009-10 to Rs. 28.90 crore in 2016-17

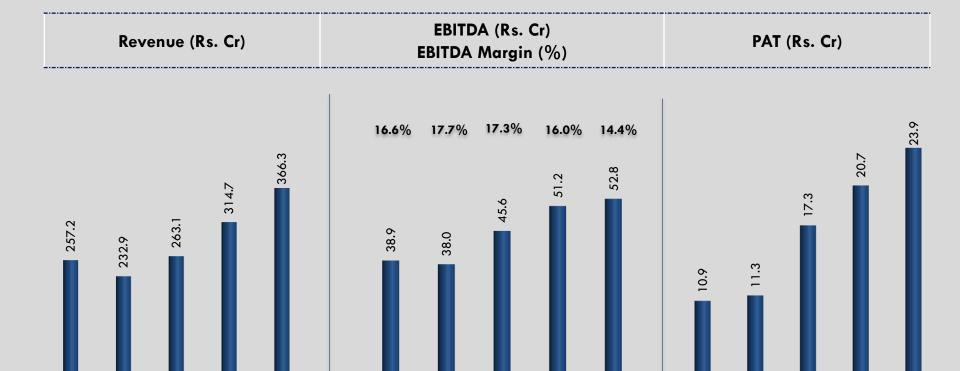
From a net profit of Rs. 7.27 crore in 2009-10 to Rs. 23.86 crore in 2016-17

From earnings per share (EPS) of Rs. 5.27 in 2009-10 to Rs. 10.56 in 2016-17

From book value per share of Rs. 14.88 in 2009-10 to Rs. 76.77 in 2016-17



Our financial journey contd...



FY13

FY14

FY15

FY16

FY17

FY13

FY14

FY15

FY16

FY17

FY17

FY13

FY14

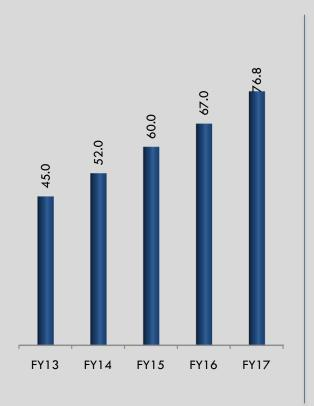
FY15

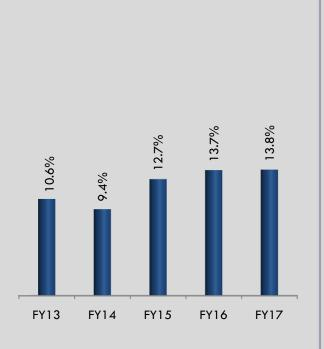
FY16

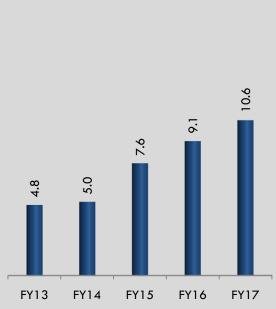


contd... Our financial journey











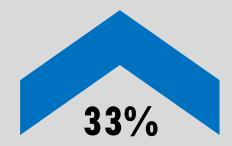
One of the most profitable rural infrastructure companies

EBIDTA margin Sustainable at



in the last Five years

Order book



of order book focused on generating EBIDTA in excess of 14%

RPP Infra's sustainable growth in the most challenging times is the result of a robust business model



Margin outperformance the result of a Distinctive Business Model



Spaces

Engaged in verticals that represent national priorities; proxies for homes', 'transportation', 'food', 'water' and 'energy' – building blocks of modern societies; what's good for India is good for RPP Infra

Regional

South India focus; deep terrain competence; zone outperforming national growth indices; extending into Central India

Solutions

Design to implementation in civil construction segment; higher margins

Synergic

Extended from infrastructure development (roads etc.) into SEZ development, water management, irrigation and power projects

Contracts

Diverse contract types – Lump sum, Design and Build, Item Rate, Percentage Rate

Sub-contraction

Working on sub-contraction (derisked) with large and credible customers

Complexity

Focus on relatively complex niches within verticals (requiring engineering expertise and specialized equipment)

Scale

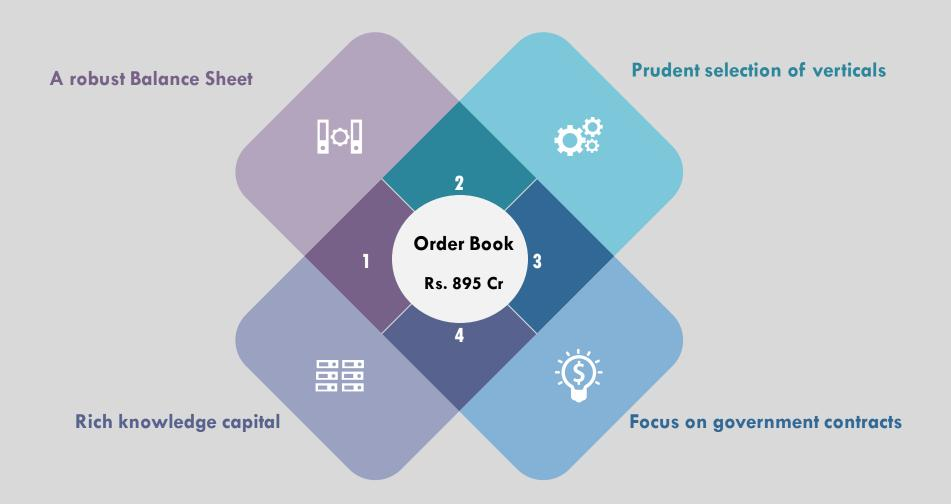
Focus on small projects (Rs 50-100 cr), which enhance our ability to manage projects better

Alliances

We engaged consortium partners (SIEMENS, RAMKY) to bid for larger and complex projects



4 Principal Elements of Business Model





Focus on Specific Verticals

1

Civil construction (Building projects):

28.05% of revenues, 2016-17

2

Irrigation and water supply projects:

21.06% of revenues, 2016-17

3

Infrastructure and road projects:

50.88% of revenues, 2016-17

Focus on Government Projects

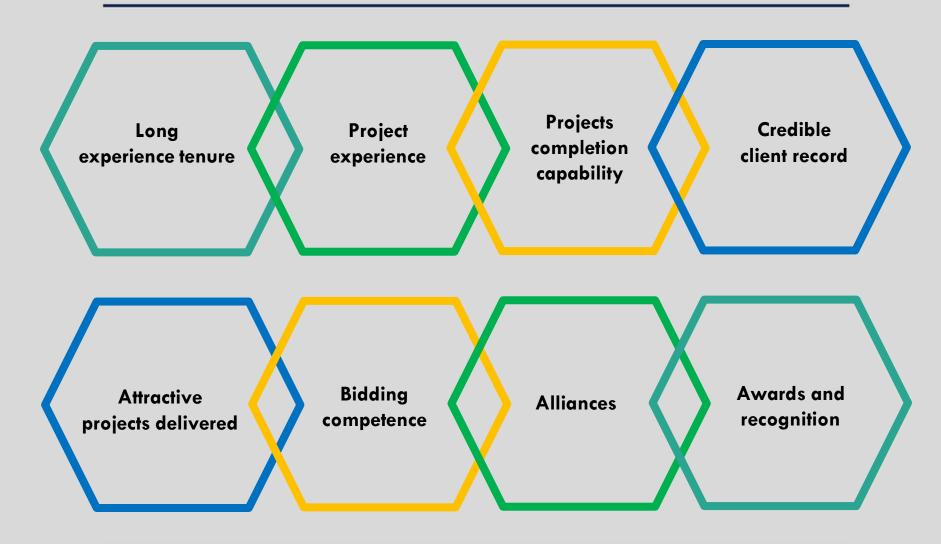


Government Contracts

4	Government largest infrastructure spender in India	}
4	Growing delegation of spending from centre to States	}
	States spending larger amounts in most areas of the company's presence	}
	Government contracts accounted for 100% of order book (31st March 2017)	}
4	Bad debts (0.8% of turnover, 2016-17)	}
4	Predictable receivables cycle (90 days, 2016-17)	}



Knowledge Capital





Projects Experience

Power Projects Civil work

- Sub Station at KPTCL, Karnataka
- Udupi Project,Karnataka
- Apgenco Project,
 Andhra Pradesh
- Pykara Project,Tamil Nadu
- Chemplast Project, Tamil Nadu

Infrastructure

- Atomic Energy-Kalpakkam (Phase I & II)
- Strom Water Drains to Chennai Corporation
- Truck Parking Yard at Manjampakkam, Chennai
- TNRSP Road works, Tamil Nadu
- Elcot (SEZ),Coimbatore
- Tirunelveli PMGSY Rural Roads, Tamil Nadu
- ELCOT-Tirunelveli,Tirchy

Industries

- BHEL- Tirchy, TN
- MRPL, Mangalore, KA
- MSEZ, Mangalore , KA
- Neyveli Lignite Corporation, TN
- Textile Park,Komarap alayam
- Circulating Water
 System and Fire
 Protection System for
 M/s. Neyveli Lignite
 Corporation

Water & Irrigation

- Construction of Contour Canal for 49.30 Kms at Udumalpet.
- CWSS to 312 Habs at Eddapaddy Rural Areas in Salem, Tamil Nadu
- Second Vaigai
 Water Supply
 Schemes at Madurai
- Construction of Surplus Regulator
 Across Vaipar River, Virudhunagar
 District, Tamil Nadu
- CWSS to 175 Rural habitations in Palani & Thoppampatti Unions in Dindigul District

Building

- Civil Supply Godown at Various Places 45000 MT
- 1000Nos of Houses for IDP's in Sri Lanka
- Auditorium at Chennai Corporation.
- Ampa Center One in Nelson Manickam
 Road, Chennai
- Anna institute of Management – Chennai.
- Paddy Market Complex
- Construction of 161 PC/HC Qtrs with Development works for TSP VII BN at Pochampalli, Krishnagiri District



Projects Completion Capability



Completed most projects on schedule with no delay at the company's end

Captive equipment availability **Rs. 30Cr**

SBU-based business, resulting in project control

90 Engineers

150 Employees

Aggregate experience of

1500 Person - years



Credible client record who work on Government Contracts



























8

Bidding Competence

- Focus on projects that represent challenges, niceness and attractive margins
- Bidding competence (25% strike rate in Southern states & 10% in non-Southern states)
- Accurate project modelling

Alliances

- Entered into alliances with two global companies to strengthen pre-qualification capability
- Will enable the company to bid for larger projects
- Will widen / deepen the company's vertical footprint



Awards and Recognition





Case for National Optimism

Government focus on growing the country's construction, power, railways, roads, highways, townships and industrial structure sectors driven by focused schemes with capital allocations

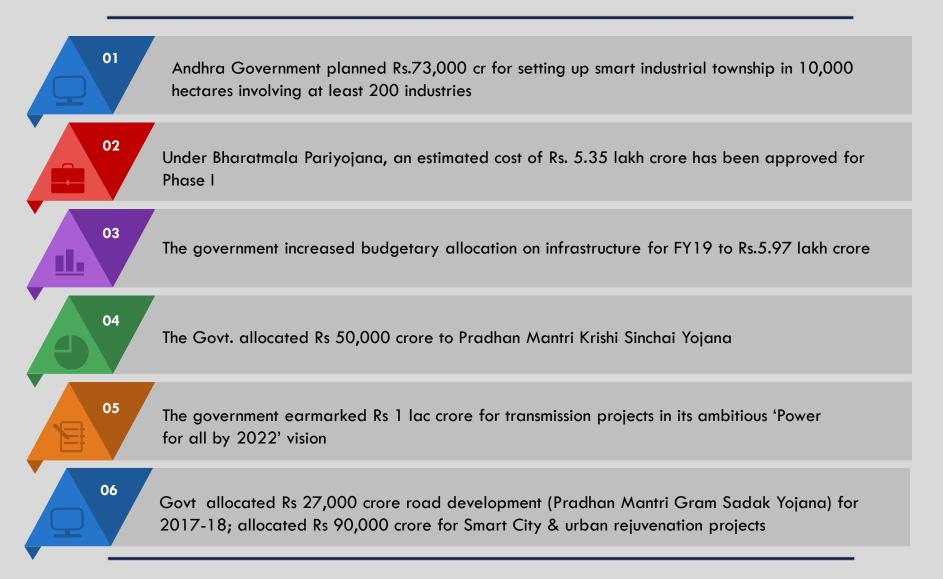
Prominent nationdriving schemes comprising 'Power for All by 2022', Pradhan Mantri Gram Sadak Yojana, Pradhan Mantri Krishi Sinchai Yojana, Housing for All by 2022 and Smart City programme

Tamil Nadu to drive capital expenditure;
Andhra Pradesh focused on developing a new state capital; robust Telangana growth story

Focus on stalled projects revival



Some Macro Infrastructure Numbers





A Quick Recap 6 Points that are Fast -Tracking RPP INFRA'S Growth



Order Book of Rs. 895 crore as on 31st December 2017
Conscious avoidance of BOT & private sector-awarded projects

02

Integrated business presence – conceptualize, conceive, construction and commission infrastructure assets

03

Significant presence in South India through 16 concurrent operational sites in 3 states

04

Quicker project completion and minimal asset idling

05

Consistent margins growth on a account of larger projects size, cost control, and prudent financial modeling

06

Niche presence in fast developing state **Madhya Pradesh** (RCC roads lift irrigation and water pipeline projects)



Board of Directors

Mr. R.P. Arulsundaram Chairman and Managing Director

- A Civil Engineer by qualification
- Started RPP in 1988 as a partnership firm
- Practical Experience of more than 23 years in construction industry
- Trustee in the Erode District Builder's Association Engineering Collage

Mrs. A. Nithya Whole Time Director

- Masters degree in Business Administration (Finance) & Software Applications
- Vast experience in Accounts & Finance, Taxation, Foreign exchange, Legal,
 Corporate Governance and Human Resource
- Additional Responsibilities liaison with Bankers & Financial
- Institutions and Government departments

Mr. R.P. Muralithasan Director

- Bachelor's degree in Civil Engineering
- Executed several prestigious civil engineering projects for RPPIPL



Board of Directors

Mr. K. Ravi

Independent Director

- Bachelor of Engineering from National Institute of Technology, Fellow of Institution of Engineers & Certified Maintenance and Reliability Professional
- Over 43 years of experience in engineering industry

Mr. P.R. Sundararajan

Independent Director

- Holds a Bachelor of Engineering in Civil Engineering & Masters degree in Structural Engineering
- Over 36 years of experience in engineering industry

Mr. K. Rangasamy

Independent Director

- Holds a Master Degree in Agricultural Science
- Qualified member of Indian Institute of Bankers
- Over 36 years of experience in Banking Sector

Mr. Vijay Agarwal

Independent Director

- Holds a Fellow of Chartered Accountants of India
- Also involved in NPO's and urban & education
- Several years of experience in Tax Advisory Services



LET'S CONNECT

RPP INFRA PROJECTS LIMITED

CIN: L45201TZ1995PLC006113

secretary@rppipl.com

Mr. K. Jayanthar



CIN: U74900MH2014PTC259212

Mr. Vikash Verma/ Mr. Gaurang Chotalia vikash.verma@stellar-ir.com / gaurang.chotalia@stellar-ir.com



